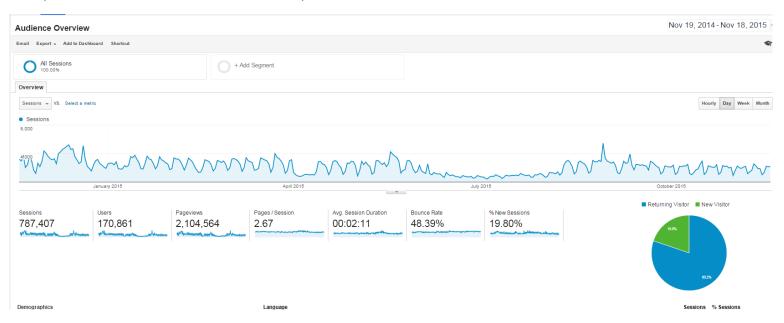
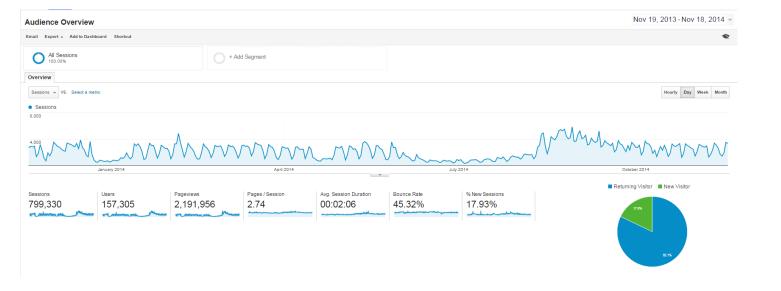
De La Salle High School Website - Comparison of Page Visits

PART 1: TOTAL SITE

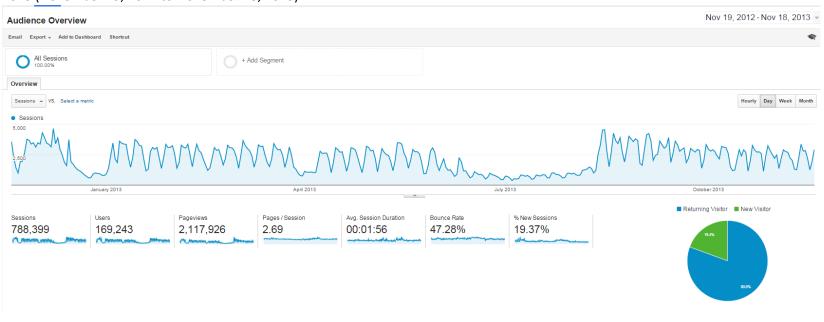
2015 (November 19, 2014 to November 18, 2015)



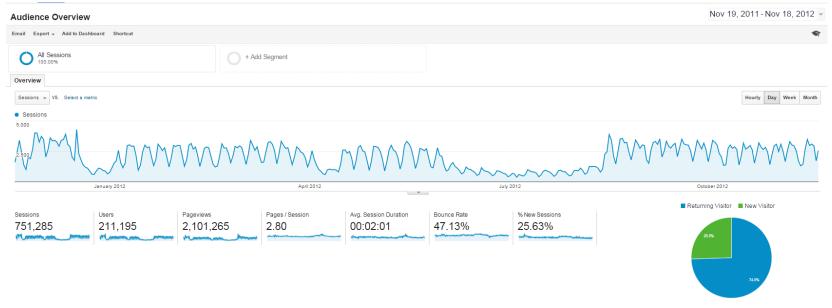
2014 (November 19, 2013 to November 18, 2014)



2013 (November 19, 2012 to November 18, 2013)



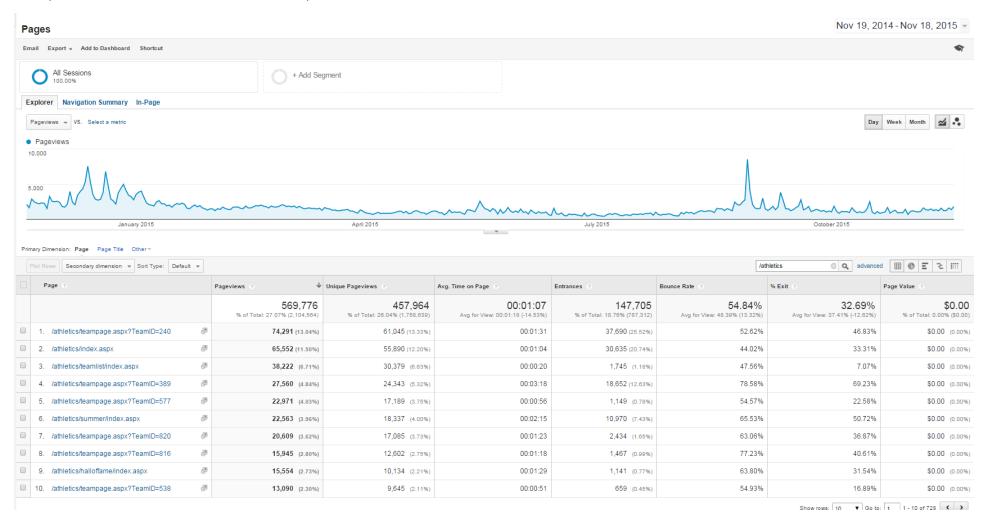
2012 (November 19, 2011 to November 18, 2012)



2011 (November 19, 2010 to November 18, 2011) Nov 19, 2010 - Nov 18, 2011 -**Audience Overview** Email Export + Add to Dashboard Shortcut All Sessions + Add Segment Overview Sessions - VS. Select a metric Hourly Day Week Month Sessions 6,000 April 2011 January 2011 October 2011 ■ Returning Visitor ■ New Visitor Sessions Users Pageviews Pages / Session Avg. Session Duration Bounce Rate % New Sessions 47.24% 773,243 254,370 2,178,191 2.82 00:02:03 30.59%

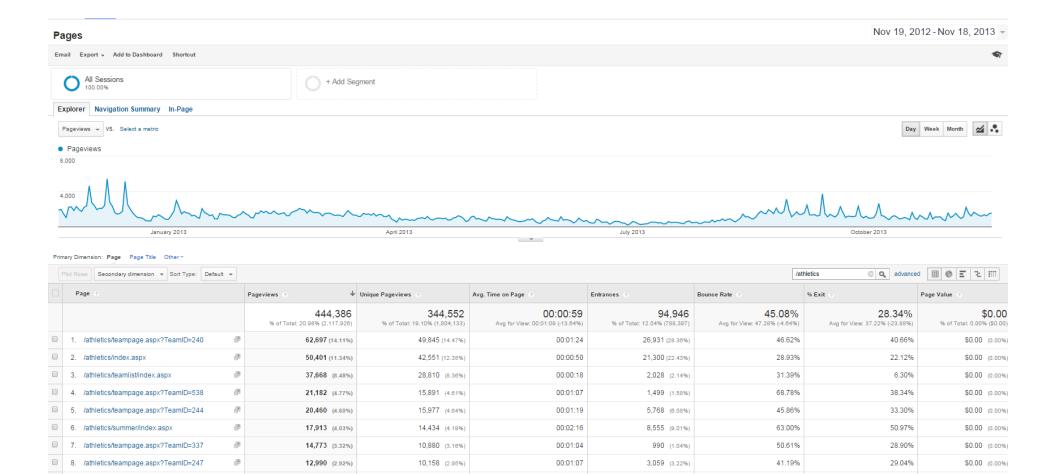
PART 2: ATHLETICS ONLY

2015 (November 19, 2014 to November 18, 2015)



2014 (November 19, 2013 to November 18, 2014)





00:01:04

00:01:16

1,035 (1.09%)

2,128 (2.24%)

58.16%

44.03%

32.23%

33.65%

\$0.00 (0.00%)

\$0.00 (0.00%)

9. /athletics/teampage.aspx?TeamID=343

10. /athletics/teampage.aspx?TeamID=245

æ

æ

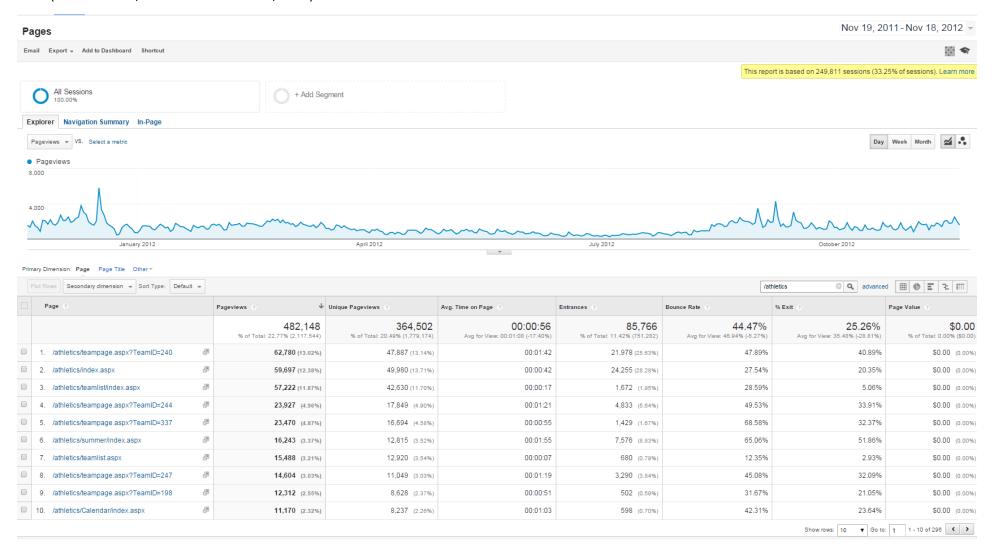
12,099 (2.72%)

10,328 (2.32%)

8,794 (2.55%)

8,019 (2.33%)

2012 (November 19, 2011 to November 18, 2012)



2011 (November 19, 2010 to November 18, 2011)

